How to Support your child in Pre-school and Reception



Basic Skills - Pre-school

Support your child at home with developing these skills.

- 2 Year Old
- Begin to put their own shoes on
- Pulling their sleeves up to wash their hands
- ► Feed themselves simple foods like a yoghurt
- 3-4 Year Old
- Wipe their own nose
- Able to feed themselves their lunch
- Begin to pull their clothes up and down for toileting

Basic Skills - Reception

Support your child at home with developing these skills.

- Independence putting things in their own bag, putting on their coat or taking off their jumper
- Turn taking or sharing
- Speaking in simple sentences and/or communicating their needs
- ▶ Being able to listen to others and look at the speaker

Reading (including phonics) - Pre-school

Reading at Pre-school

- We read lots of stories and look at lots of books during free flow.
- ▶ We have story time at least twice a day.
- ▶ We sing every day and learn lots of new songs and rhymes.
- ▶ When the children are ready, we start teaching them RWI pictures and sounds.
- We have phonics displayed in the environment to encourage early recognition.

Reading (including phonics) - Pre-school

Things you can do to support reading at home

- Share a story with your child before bed
- Begin to discuss what letters are in their names
- Sing songs and rhymes
- ▶ Begin to introduce new and interesting words
- ▶ Use proper language to describe things or the correct name.
- Encourage language alongside the books
- Discuss the stories; who is your favourite character? What was the best part?

Reading (including phonics) - Reception

Reading at Reception

- We read lots of stories and look at lots of books. We have story time every day.
- ▶ We do a RWI session every day and the children work in a group that is appropriate for them. This allows us to focus on exactly what they need to learn.
- ► We do a reading lesson once a week where we focus on reading skills such as comprehension.

Reading (including phonics) - Reception

What can you do at home to support reading?

Read often

- Listen to your child read their class book
- Engage in Online Reading Buddy
- Record in yellow reading record books
- Read a variety of books to your child
- Discuss new and interesting words
- ▶ Read a rage of books, fiction, non-fiction, recipe books, dictionaries etc
- Play initial sounds games like I-spy
- Practise sounds with your child (at this time of year the children are learning set 1, single letter sounds)

Discuss the books

- Ask questions about what has happened
- Ask 'why do you think...?'
- Ask 'how do you know...?'

Writing - Pre-school

What does writing look like in Pre-school

- Writing for Pre-schoolers can look a lot like marks on paper this is the first steps towards children holding pens and writing.
- Messy activities Children will need to create a mess to make a masterpiece. Children need to experience a range of materials before moving on to holding Pens and Pencils.
- ▶ Playdough and funky fingers Children have lots of bones and muscles in their hands and need to build dexterity in these muscles so will take part in play dough and funky fingers to build on this.
- ► Children will naturally move on to drawing things with meaning during their time at Pre-school, this will begin by children making marks, drawing simple pictures like pictures of family then moving on to writing letters.

Writing - Pre-school

What can you do to support writing at home?

- Give your child lots of opportunities to draw/mark make at home like making marks on a steamy mirror or window.
- Use different kinds of resources including pens/pencils/crayons to make it fun and interesting
- ▶ When the children are ready around the age of 4, encourage them to hold their pencil using a tripod grip (3 fingers pinching the end of the pencil)

Writing - Reception

What we do in school

- Funky fingers & mark making such as cutting, threading, pencil control
- ► Hearing initial sounds, using Fred-talk to segment words
- Letter formation
- Say what they want to write before beginning
- Write for different purposes

Writing - Reception

What can you do to support writing at home?

- ► Give your child lots of opportunities to write at home. This could be writing birthday cards or shopping lists (anything really)
- Use different kinds of pens/pencils/crayons to make it fun and interesting
- ► Encourage your child to hold their pencil using a tripod grip (3 fingers pinching the end of the pencil)

Maths - Pre-school

Maths at Pre-school

- Shapes recognising 2D shapes and begin to recognise 3D shapes
- Noticing patterns
- ► Number recognition 1-20 but in stages
- Counting objects
- Pouring and emptying containers
- ► Measuring using tapes, rulers, jugs, hands and feet
- Completing simple puzzles

Maths - Pre-school

What can you do to support at home?

- ► Give the children lots of opportunities to practise maths skills at home. Lots of chances to;
- Do counting
- Make patterns
- Learn shapes
- Measure
- ► Identify numbers that are familiar

Maths - Reception

Maths in Reception

- Count! In 1s as well as groups
- Discuss and notice patterns
- Use language in everyday life to support mathematical /scientific concepts e.g. more, long, longer, longest or shallow/deep
- ▶ Point out numerals in your environment
- Shapes and their properties

Maths - Reception

What can you do to support at home?

- ► Give the children lots of opportunities to practise maths skills at home. Lots of chances to;
- Count
- Discuss and notice patterns
- Use language in everyday life to support mathematical /scientific concepts e.g. more, long, longer, longest or shallow/deep
- ▶ Point out numerals in your environment
- Shapes and their properties

Parental involvement - Pre-school

- ► These are interactive activities for you to do at home or in the community so you can have fun learning together.
- Each activity relates to a subject or topic we will be learning at school
- Challenge of the Half term is an activity for the family to complete
- There is always one activity to complete outside such as recognising door numbers or number plates or playing in the park
- Put these on Tapestry so we can see!

Parental Involvement Sheet		3 and 4 year old room		Autumn 1 2022
Each half term we will send home a Parent	al	Rhymes and Stories	Commun	nication and Language
Involvement Sheet sharing information and you ideas and activities to carry out with yo child at home. We would love to see these uploaded to tapestry!		Can you learn a new nursery rhyme, (song sheet will be on the website) Little Miss Muffett	Talk abou Who wen Where dii What was	t your favourite day out with your family. t with you?
This half term will be spent learning about topic 'All about me' looking what your favo things are and who is in your family. This lir the theme of 'Me and My World'.	urite	Reading Can you read the story of 'I like myself' together? READ ALOUD: I LIKE MYSELF By: Karen Beaumont- YouTube	Did you le	aarn anything new or interesting?
Challenge of the term!		Mathematics		, Social and Emotional Development
Can you bake something with someone in your family? You could bake cakes or bread. You could decorate it with your favourite colou topping like sprinkles on a cake or cheese on a Could you share this with your family?	ıror	We are looking at different shapes in the environment and which shapes we recognise. Can you play with and use shapes? Can you use building blocks to create a building or a zoo? Can you use different shapes you can find around the house like a bowl to draw around and make a picture?	Can you t How man Do you re	eginning to make friends within Pre-school. alk about the people you like at Pre-school? y new people can you remember? member your teacher's names? ou feel about coming into Pre-school?
Physical Development		Knowledge and Understanding of the World		ve arts and design
We are getting to know our bodies and the war move Can you run fast and slow? Can you hop skip and jump? Can you star jump?	ys they	While focussing on our families can you recognise who your immediate family is? Do you have any brothers or sisters? Who is in your extended family and have a sleepover? Do you like to visit your family and have a sleepover?	who is spe Could you special to How man	been looking at who is at home with us and ecial to us. I draw a picture of your family and of who is you? y people are in your family? ave any pets that you can draw?
			Min moule	l love to see your offerts out on to Taperto



Parental involvement - Reception

▶ Learning links to topics or themes we are using at school

Learning is a fun opportunity to spend time together and

find out something new

Put learning on Tapestry- we love to see it!

	THE STREET				
Parental Involvement Sheet	Reception	Autumn 2 2022			
Each half term we will send home a Parental	Communication and Language	Rhymes and songs			
Involvement Sheet sharing information and giving	you Extend your child's language by encouraging him/her	Each week the children will be taking part in a music			
ideas and activities to carry out with your child at	to read/ research Australia with your support. What	lesson. Can the children remember any songs and			
home.	facts about Australia can you learn? Could you share	perform them to you?			
This half term we will be working to develop the	your favourite fact about Australia with your class?	Film your child's performance and put it on Tapestry.			
children's independence.					
Each term we have a different theme. This half ter	m	For example;			
our theme is 'Australia'.		 chop, chop, choppety, chop 			
		Have you got your?			
Each half term we will also have a challenge.		Early in the morning			
This half term's challenge is:		Doggy Doggy			
Putting a coat on and zipping it up by themsel	ves.				
Reading	Numeracy	Personal, Social and Emotional Development			
Sharing books with your child is so important & in	Count different groups of objects to 10 and see if you	Draw a picture of your friends at school and what you			
EYFS we spend a great deal of time looking at bool	 can match or write the number to go with your group. 	like to do together! Show your family your drawing all			
Talk about what is happening in the pictures and		about school.			
encourage your child to guess what might happen					
next. Point to the words as you read them and					
emphasise reading from left to right. Could the					
children begin to read some simple words or					
recognise some sounds in the words?					
Physical Development	Knowledge and Understanding of the World	Writing			
Practise walking up and down the stairs, 1 foot on	Use the Internet, with the help of a grown up, to look	Draw a picture of an Australian animal. Write some			
each step. Can you challenge yourself to carry a sn		labels to go with your picture.			
object down the stairs carefully and confidently. To		Challenge: You could write a sentence to show what			
a picture and put it on tapestry for your teacher to	_	is going on in your picture. Try to include finger			
see.	it different from the weather in Australia?	spaces, a capital letter and a full stop.			
Our School Value					
Our school value this half term is 'Inclusion'. Make a poster about honesty and why it is important to be honest. Think about;					
What does inclusion mean?					
When should we be inclusive?					
Why is it important to be inclusive at scho					

Please post any of the activities you do at home on Tapestry including #homework in the description so that we can look together at school at what you have all been up to!

57

Tapestry for Reception and Preschool



Steph Zannini and Becci Hubbard
William Harding School

What is Tapestry?

- ► Tapestry is an online learning journal that schools can use to record the children's learning.
- We use Tapestry from the 2 year old room all the way to the end of Reception.
- Parents can have access to their children's Tapestry accounts so that they can see everything the children are getting up to at school.
- You can also add posts to show what you have been doing at home.



Why do we use it?

- ► Tapestry allows staff to take picture of the children's learning and write descriptions of everything they have done.
- ▶ We can refer back to this throughout the year to keep track of everything the children have learnt so far.
- ► It is also an opportunity for parents to see what their child has been up to and also add posts themselves to show everything they do at home.



How do you access it?

- ▶ In your admissions pack you should receive a letter which shows you our Tapestry agreement and give you the option to fill out your details.
- Staff input these in to Tapestry and you should receive a link to set up your accounts.

I agree to the guidelines stated above and to my child having Tapestry Online Learning Journal.

Parent/Carer Signature:	Print name:
Name of child:	Class:
Date:	Create your Tapestry login

Hello TEST PARENT,

You have received this email because a Tapestry account has been created for you at William Harding School · Reception

Instructions

We require that you activate your account by creating a password. Simply click on the link below and complete the rest of the form.

Create your password

This link will expire after 4 weeks.

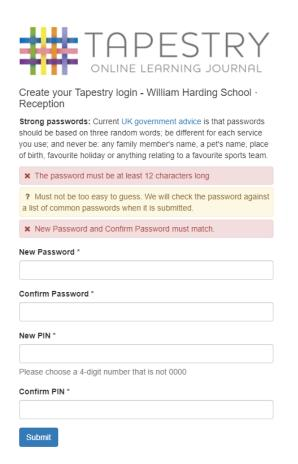
If you cannot activate your account, please contact your setting manager to rectify the problem.

OS



How do you access it?

Follow the instruction on the email to set up your account. This will include making a password and a pin. If you have trouble with this, do not hesitate to contact Pre-school staff/ teachers



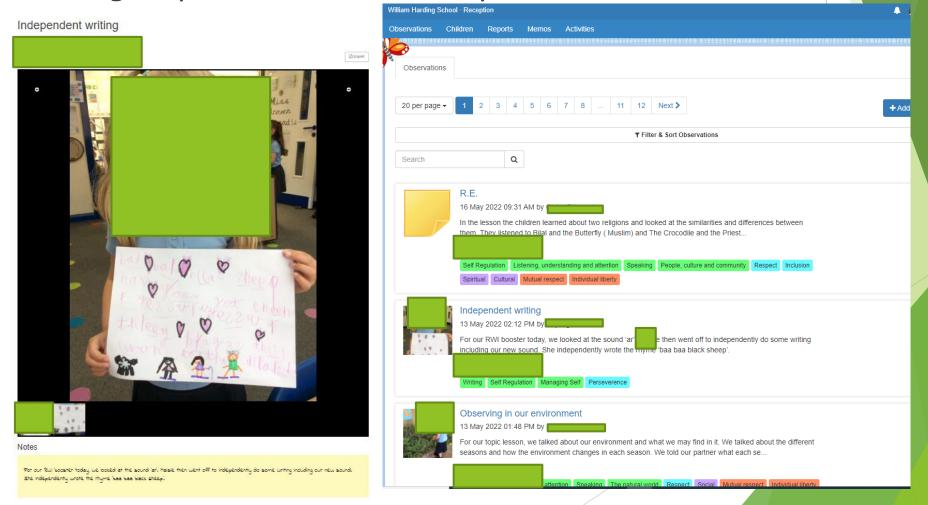


Success!
Your Tapestry account has been activated.



What can you use it for?

➤ You can use Tapestry to see observations put on by staff. This will show you what your child has been learning at preschool or in Reception.

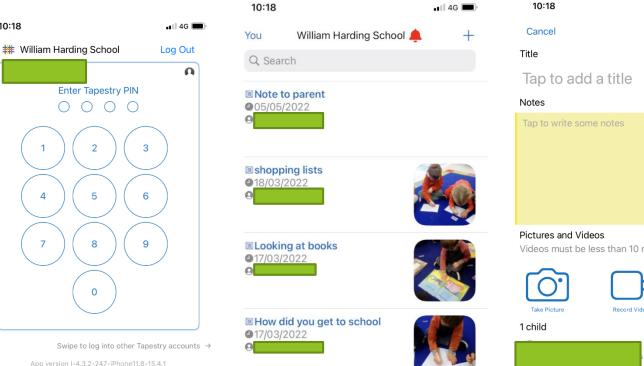


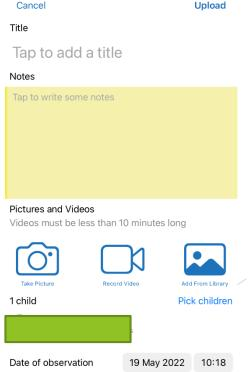
WILLIAM HARDING SCHOOL Aim high... Work hard... Be kind...

Using Tapestry on a mobile device

Tapestry can also be accessed via an app on your phone. It is easy to use and once you have logged in for the first time, then you only need to use your pin to access your account

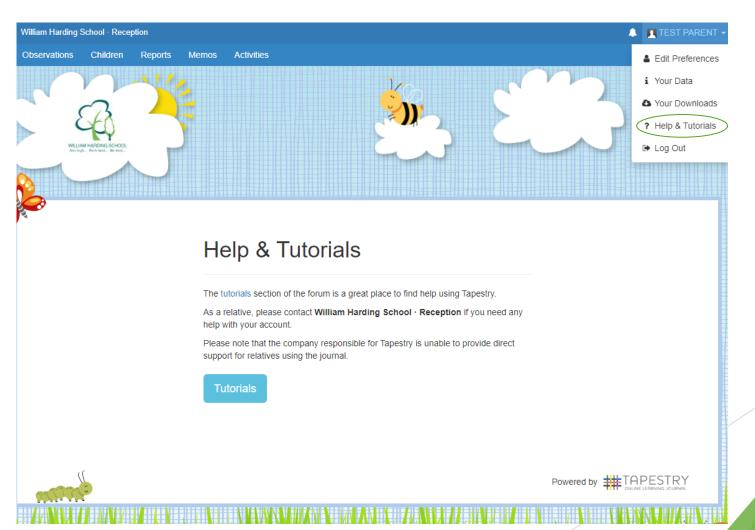
You can also add your own posts/observations using the mobile app. Simply press the + sign and completed the required fields as shown in the picture below.





Further Information

If you need further support with Tapestry please speak to a member of staff or access the 'Help and Tutorials' page.



OS



Thank you

Please share any questions.