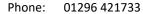
#### WILLIAM HARDING SCHOOL

Hazlehurst Drive, Aylesbury, Bucks. HP21 9TJ



E-mail: office@williamharding.school
Website: www.williamhardingschool.co.uk

Head Teacher: Miss T Cotchin BA(Hons) PGCE NPQH



Tuesday 14th December 2021

Dear families,

WILLIAM HARDING SCHOOL Aim high... Work hard... Be kind...

### Re: Year 5 Greek Day: Thursday 20th January 2022

As you are aware, unfortunately our Greek Day was cancelled due to the faults with the fire alarm. We are pleased to share with you that we have been able to rearrange this day for **Thursday 20<sup>th</sup> January 2022.** 

The children will have the opportunity to dress up in traditional Greek dress – please see the attached document for some ideas using basic items.

On this day, we will be visited by Portals to the Past who will be providing workshops based around Ancient Greece. These workshops will include:

- A Greek quiz
- A chance to have a go at some Greek puzzles and games
- Discussion of Greek myths and legends with the opportunity to re-enact some of these
- A demonstration of weapons
- A lesson in democracy
- A mini Olympic Games

The workshop leader will be following COVID regulations and will be taking a lateral flow test prior to their visit.

The cost of the visit remains at £4.10. If you have previously paid this amount, **you will not need to do so again.** We are asking parents **who have not already done so,** to pay the voluntary contribution via the Gateway App by **Tuesday 18**<sup>th</sup> **January 2022**. If insufficient funds are received this visit would be cancelled. The school budget cannot afford to subsidise trips or visits as it would impact on other areas within school.

Yours faithfully,

Miss Wainwright

















#### GREEK BOYS NAMES

These are all names of famous Ancient Greeks. Research the name you choose, and find out what the person was famous for. Make yourself a name badge for Greek day.

Socrates	Plato	Archimedes
Aristotle	Alexander	Sophocles
Euripides	Aeschylus	Pythagorus
Parmenides	Homer	Thales
Cleitomahus	Pericles	Solon
Diagorus	Ladas	Pindor
Hippocrates	Aristophanes	Plato
Democritus	Euclid	Herodotus
Hesiod	Anaxagororas	Zeno
Xenophan	Thucydides	Zeus
Apollo	Jason	Poseidon
Atlas	Prometheus	Ares
Hermes	Achilles	Orpheus
Hades	Argus	Charon
Eros	Hector	Heracles
Icarus	Pan	Hector
Chryses	Priam	Narcissus

















#### GREEK GIRLS NAMES

These are all names of famous Ancient Greeks. Research the name you choose, and find out what the person was famous for. Make yourself a name badge for Greek day.

Electra	Ariadne	Medusa
Electra	Anadhe	medusa
Sappho	Hipparchia	Calliope
Clio	Erato	Lampedo
Thalia	Circe	Cassandra
Urania	Helen	Scylla
Hebe	Praxilla	Echo
Hecuba	Chryseis	Erinna
Briseis	Eos	Pandora
Ino	Lysistrata	Penelope
Doris	Hera	Aphrodite
Artemis	Athena	Demeter
lo	Persephone	Rhea
Nike	Jocasta	Hyacinth
Aello	Aglaia	Euphrosyne
Ocypetes	Thelxiepia	Themis
Pisinoe	Aglaope	Pasiphae
Sparte	Psyche	Aspasia

















Come as a Greek God or Goddess. You will have to do some research and use your imagination.

See if anyone can guess who you are.


#### DRESSING AS ANCIENT GREEK GIRLS



All Greek clothes were made from large rectangles of cloth with a minimum amount of sewing. They can be made from old sheets of any colour. Greeks used linen and woolen cloth to make their clothes.

Please remember it gets cold in Ancient Greece, just as it does in Britain, dress to keep warm! Wear an under dress or adult size white T shirt under your peplos or Chiton. Wear Greek style jewelry.

This is a PEPLOS























## **GREEK BOY'S CLOTHES**

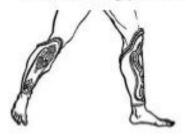


An ex-large white adult T shirt will make a good tunic. Tie it round the middle with good cord.

# HOW TO DRESS AS A WARRIOR



To make warrior body armour, you can use cloth or cardboard. Remember you have to be comfortable and be able to sit down while wearing your armour.



A good starting point is football shin pads. Secure your Greek greaves to them. You can make them from cardboard and tied around the back of your legs as well.

















#### GREEK SHIELDS













You will need a LARGE Circle of thick, strong cardboard. 2 long strips of strong cardboard. Long split pins. Make sure you cover the ends of the split pins with plaster or sticky tape.

Paint you shield.

You can see some ideas at the top of the page.



Secure one of the long pieces of card across the middle of the back of your shield.

Place the other long piece of card where you can see the warrior's hand.

This is how you will hold your shield, so make sure these two pieces of card are securely fixed!

















## HELMETS, SWORDS AND SPEARS



You need to make a framework of strips of card that fit your head, or start with a baseball cap wearing it backwards.

Cover your cardboard framework with light card.
To make the face mask, cut from one piece of light card and attach to the frame work or cap.

REMEMBER, that you have to be able to see out the eyeholes. Spray gold.

If you want a sword, make it from cardboard, no hard plastic swords or wooden swords will be allowed. You can get good soft foam swords from supermarkets and toyshops. Greek swords were quite short, so you will need to cut them down.

If you want a spear, make it from cardboard too.

Make sure the spear point is blunt and safe.

Any weapons that do not meet the workshop leader's safety standards will be confiscated.

















